

Ravenblack Products

Productivity Suite for Content Intelligence

Version: 1.1.1

Release Date: 2021-04-06



Date: 2021-04-06

Table of Contents

Table of Contents1
INTRODUCTION
APPLICATION ANALYZER
Software Relationship Analysis
Inspection Panel6
Constants
Parameters7
Version List8
Description/Documentation9
Finding Applications9
Application Launch & Integration11
Miscellaneous11
SUB-TAG LOADER TOOL12
EXTENDED SUB-TAG SUITE13
Development, Support and Debugging Sub-tags13
General Application Development Sub-tags14
Data Saving & Retrieval Sub-tags15
Extensions to Existing Sub-tags16



Date: 2021-04-06

Introduction

The Ravenblack: Content Intelligence – Productivity Suite, is a set of applications and custom sub-tags that are designed to help Content Intelligence (WebReports) developers and customers with development, maintenance and support. Besides the various products bundled with this offering, this suite also includes support services and some documentation to advise on various useful methods and techniques.

Component Name	Description
Application Analyzer (RBAppAnalyzer)	This application provides (among several other features) a graphic, hierarchical view of the relationship between
	multiple WebReports and ActiveViews involved in a Content Server application. A fuller description can be
	found in the Application Analyzer section of this document.
Sub-tag loader	Dynamically populates all threads on a given server with
(RBSubtagsLoad)	the latest sub-tags – without a restart! Additionally, this
	tool allows validation and test compilation for new sub-
	tags, and allows the online tag guide to be re-built.
Extended Sub-tag Suite	This component provides a suite of about 30 custom sub-
	tags to supplement and complement the functionality
	currently available from OpenText.



Date: 2021-04-06

Application Analyzer

This application allows developers and support personnel to efficiently manage applications built with Content Server components such as Perspectives, WebReports, ActiveViews, LiveReports, Forms, etc. The screen shot below shows the basic layout of the tool. The left panel provides a "finder" that displays different "aspects" of Content Server in order to find and analyze applications and application objects, and the right ("inspection") panel provides detailed information for each object, including links to any linked application objects.

<u>-@</u>	appli	cation ANAI	LYZER	2	\bigcirc
Add RBAA to Function 🚓 🗖 Menus	GetAllAspects_JSON	ď			
Filter results_	- System Data		27	- Description	
 Add RBAA to Function Menus RBAppAnolyzer Main WebRepc Bether Main WebRepc Bether Main WebRepc Bether Main Menus Bether Main Menus Bether Main Menus Bether Main Menus Bether Main Menus Bether Main Menus Bether Menus Be		06:36 AM		Returns a list of all the aspects dis Any prompting required (e.g. for s this WebReport.	
Get CSApps JSON ⇒ > GetPerspectivesWithWidge	- WebReport Details			- Destination	
Gedrerspectreswinwidge Gedretspectreswinwidge GetActive/lewCverrides_J: GetObjectTriggers_JSON GetObjectSchedules_JSON GetUserFavorites_JSON % GetUserFavorites_JSON % GetRecentItems_JSON %	Software Dependents Run As User Use Secure Token Run Audits Enabled Script Status Scheduled Node Triggered User Group Triggered CSApp Ownership	17 <none> False False No Script false false false RBAppAnalyzer 🖉</none>		Export Destination	Browse

Software Relationship Analysis

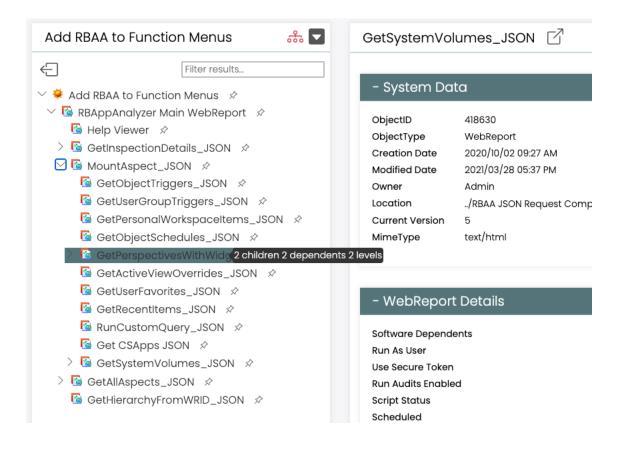
At the core of this application is the ability to identify and display the many interactions and dependencies that exist in a typical WebReports based application. This function is implemented by "mounting" any WebReport in the finder which initiates analysis of all the source code for each WebReport, building a visual interpretation of all the software links.

There are two different visuals available to support this feature as shown in the following two screen shots.



Date: 2021-04-06

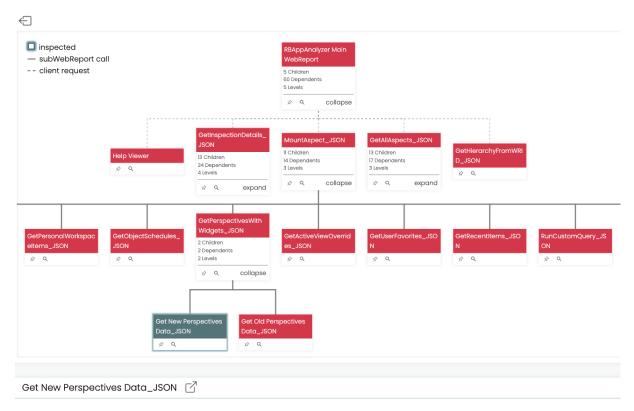
Vertical Visualization of Software Dependencies





Date: 2021-04-06

Horizontal Visualization of Software Dependencies (Graph)





Date: 2021-04-06

Inspection Panel

From the finder views, any node can be selected in order to reveal all of its relevant details and features in the inspection panel". The inspection panel is divided into "sections" and shows at a glance, all of the major attributes and features of the selected object in one place. For WebReports, this includes features such as whether it is used in a Perspective, whether it is scheduled or triggered and how many software dependents it has. Additionally, for a WebReport or an ActiveView, specific sections like Data Source, Destination, Constants and Parameters are presented with unique, useful information that includes hyper-links for each dependent object. You can choose to either mount these objects (open them within the finder as a root object) or to execute classic Content Server actions for each object.

Constants

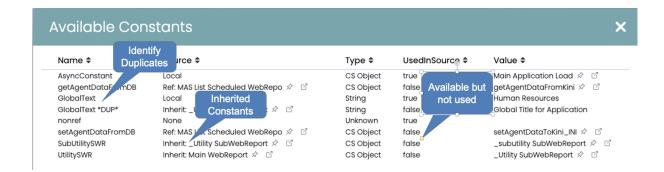
This inspection panel is particularly useful for WebReports Constants where the display not only shows locally defined constants, but identifies which ones are actually used in the source code. This removes the need to search through source code, open tabs and select function menus to trace referenced objects. The clear, visibility of values even when they are not defined locally, along with hyperlinks to the inherited and referenced WebReports makes tracking and managing constant values significantly easier. Additionally, we can see when we are using constants that have no definitions.

erenced Constants		Not used in t WebRepor	
Name 🕈	Source 🗢	Type ≎	sedinSource 🗢 Value 🗢
ActiveViewOverrideInspection	Local	CS Object	Je _getActiveViewOverrideDetails_JSON 🖉 🗹
AuditDetailsWR	Local	CS Object	_getAuditEventsForNodeWR_JSON ☆ ☑
DateFormat	Local	String	false %Y-%m-%d %H:%M:%S
DescriptionEditSubmitWR	Local	CS Object	true Edit Description Submit 🖄 🛛
ExpandAuditsWR	Local	CS Object	true tExpandedAuditsView_JSON 🖄 🖄
GetSubWorkflowDetails	Local	CS Object	true Used but not :SubWorkflowItems_JSON & ビ
LiveReportInspection	Local Access	CS Object	true defined LiveReportInspectionDetails_JSON 🖉 🗹
ObjectOverrides	Local Reference	CS Object	truetExpandedObjectOverrideView_JSON 🖄
scheduleDetails	Local WebReport	CS Object	trueGetScheduleDetails_JSON 🖈 🗹
SystemDataWR	Local	CS Object	true _getSystemDataForNode_JSON 🖈 🗹
WRAVInspection	Local	CS Object	truegetWR_AVInspectionDetails_JSON 🖉 🗹
AppTitle	Ref: RBAppAnalyzer Main WebRepo 🔗 🛛 🖻	String	true Application Analyzer
userAdmin	Ref: RBAppAnalyzer Main WebRepo 🖄 🗹	CS User	tru medison 🖄
customerrormsg	None	Unknown	true



Date: 2021-04-06

The constants section can also be expanded to show ALL available constants whether they are used or not, making it easy to see duplication, and architecture inefficiencies. The example below illustrates some of the observations that this screen can provide.



Parameters

This section of the inspection panel provides some very useful extensions to the information that is available through the conventional WebReports feature set. Besides showing some of the normal settings from the parameters tab, this section shows whether parameters are being referenced in the WebReports code, as parameters for the data source (a LiveReport in this example) or whether they have been defined by a Perspective (if the WebReport is being used as a widget). Additionally, if the source code of the WebReport, or its parameters tab, references any of the special, reserved WebReports parameters, this is also identified.

		Standard Parameter Setting	s	
arameters				
Name 🕈	Default 🗢	Mandatory 🗢	Prompt 🗢	Usage 🕈
thename	<none></none>	false	true	WebReport Keferenced in
theage	<none></none>	false	true WebRep	
objaction			Reserve	WebReport
asyncconstant			Parame	WebReport
dsmaxrows				WebReport(Special)
inputlabell		false	true	LiveReport
DSStartRow	1	off	off	Not Used (Special)



Date: 2021-04-06

Version List

This section lists the last 10 versions (100 in the expanded view), allowing any version to be compared with the current version or the previous version using a "diff" tool as shown in the second screen shot.

ersion List					
Version 🕏	Actions 🖨	Owner 🖨	Modified Date 🖨	Data Size 🖨	File Type 🖨
23 🗹	=	Admin	2021/03/29 02:02 AM	4.51 K	html
22 🗹	≡	Admin	2021/03/22 12:05 AM	4.51 K	html
21 🗹	≡	Admin	2021/03/21 11:36 PM	4.59 K	html
20 🗹	≡	Admin	2021/03/09 09:36 PM	4.93 K	html
19 🗹	=	Admin	2021/03/06 12:07 AM	4.93 K	html
18 🗹	E Comp	are with current	2021/02/23 11:52 AM	4.92 K	html
17 🖒	≡ _{Comp}	are with previous	2021/02/23 11:32 AM	4.93 K	html
16 🗹	=	Admin	2021/02/23 11:24 AM	4.93 K	html
15 🗹	≡	Admin	2021/02/23 11:23 AM	4.93 K	html
14 🗹	≡	Admin	2021/02/19 07:27 PM	4.55 K	html

Сс	ontent Compare for: Get New P	erspectives Data_JSON			×
Olde	r Version: 59	<u>م</u> ا	Newer V	ersion: 68	<u>م</u> آ
20. 21. 22.	<pre>[LL_WEBREPORT_FOR DATA:[LL_REPTAG_isections /] ' [LL_reptag_ivids RECARRAY:[LL_reptag_idvidd</pre>		20. [1 21. 22.	L_WEBREPORT_FOR DATA:[LL_REPTAG_!sections /] VAR:divi [// Create a unique object ID for this item using 1 [LL_repta_Idivider RECORD:Section SETVAR:section /	the perspective ID and the section
23. 24. 25. 26.	<pre>[LL_REPTAG_'' RB_JSONBUILD:08JECT:*ObjectId [LL_REPTAG_ID:vBuild RB_JSONBUILD:0BJECT:*Ol [LL_REPTAG=DataId RB_PERSPECTIVESINF0:sectid</pre>	jectType":"Perspective Section" SETVAR:Div	23. 24. 25.	<pre>[LL_eptas_[LL_eptag=DataId /].[LL_reptag_]Sectic [LL_REPTAG_'' RB_JSONBUILD:08JECT:"ObjectId":[LL_RE [LL_REPTAG_DIvBuild RB_JSONBUILD:03BECT:"ObjectTy [LL_REPTAG=DataId RB_PERSPECTIVESINFO:section:[LL_</pre>	nn /]' SETVAR:sectVid /] PTAG_!sectVid /]:FORCESTRING SETVA pe":"Perspective Section" SETVAR:Di
27.	[LL_REPTAG_ID1vBu1ld RB_JSONBUILD:OBJECT:"O	ojectName":"[LL_reptag_ISection /]([LL_REPT	27. 28. 29. 38. 31.	<pre>[LL_WEBREPORT_IF "[LL_reptag_lSection /]" != "[LL_ [LL_REPTAG_lofvBuild RB_JSONBUILD:0BJECT:"0bjec [LL_WEBREPORT_ELSE /] [LL_REPTAG_lofvBuild RB_JSONBUILD:0BJECT:"0bjec [LL_WEBREPORT ENDIF /]</pre>	tName":"[LL_reptag_ Section /] ([L
28. 29. 30.	[LL_REPTAG_!DivBuild RB_JSONBUILD:OBJECT:"N [LL_REPTAG_!DivBuild RB_JSONBUILD:OBJECT:"D		32. 33. 34.	[LL_REPTAG_IDivBuild RB_JSONBUILD:OBJECT:"NumberOff [LL_REPTAG_IDivBuild RB_JSONBUILD:OBJECT:"DetailsPa	
31. 32. 33.	[LL_REPTAG_!DivBuild RB_JSONBUILD:OBJECT:"D [// [LL_REPTAG_!DivBuild RB_JSONBUILD:OBJEC		35. 36. 37.	<pre>[LL_REPTAG_!DivBuild RB_JSONBUILD:OBJECT:"Depth":1 [// [LL_REPTAG_!DivBuild RB_JSONBUILD:OBJECT:"Detail</pre>	
34. 35. 36.	<pre>[LL_REPTAG_'' SETVAR:WRchildrenBuild /] [LL_WEBREPORT_FOR DATA:[LL_REPTAG_IWIDGETS</pre>	/] VAR:W /] CORD:Section /1" == "FLL REPTAG iw RECORD:	38. 39.	<pre>[LL_REPTAG_'' SETVAR:WRchildrenBuild /] [LL_WEBREPORT_FOR DATA:[LL_REPTAG_!WIDGETS /] VAR:</pre>	w /]
37. 38. 39. 40. 41. 42. 43. 44. 45. 46. 44. 45. 46. 47. 48. 49. 50. 51.	[L_BYTA_D_Webhita RE_JSONULDOB [L_WEBTA_INSTITUTE] [L_RETA_INSTITUTE] [L_RETA_INSTITUTE] [L_RETA_INSTITUTE] [L_RETA_INSTITUTE] [L_RETA_INSTITUTE] [L_RETA_INSTITUTE] [L_RETA_INSTITUTE] [L_RETA_INSTITUTE] [L_RETA_INSTITUTE] [L_RETA_INSTITUTE] [L_RETA_INSTITUTE] [L_RETA_INSTITUTE] [L_RETA_INSTITUTE] [L_RETA_INSTITUTE] [L_RETA_INSTITUTE] [L_RETA_INSTITUTE]	JECT: "extraDetails": "[LL_REPTAG_1w ESCAPEJS	42. 43. 45. 46. 47. 48. 49. 50. 51. 52. 53.	<pre>LL_WEBERDWITJF "LL_BEPTAG_1Sector)/" == 7 LL_BEPTAG_1" B& JONULIDOBUTCTONDECTS LL_WEBERDWITJF "LL_BEPTAG_1Sector)/" LL_WEBERDWITJF "LL_BEPTAG_1Sector)/" LL_WEBERDWITJEST [LL_BEPTAG_1Sector)/" LL_WEBERDWITJEST [LL_BETAG_1Sector)/" LL_WEBERDWITJEST [LL_BETAG_1Sector)/" LL_WEBERDWITJEST [LL_BETAG_1Sector)/" LL_BEPTAG_1SECTOR)/" LL_BEPTAG_1SECTOR)/" LL_BEPTAG_1SECTOR)/" LL_BEPTAG_1SECTOR)/" LL_BEPTAG_1SECTOR)/" LL_BEPTAG_1SECTOR)/" LL_BEPTAG_1SECTOR)/" LL_BEPTAG_1SECTOR)/" LL_BEPTAG_1SECTOR)/" LL_BEPTAG_1SECTOR)/" LL_BEPTAG_1SECTOR)/" LL_BEPTAG_1SECTOR)/" LL_BEPTAG_1SECTOR)/" LL_BEPTAG_1SECTOR)/" LL_BEPTAG_1SECTOR)/" LL_BEPTAG_1</pre>	<pre>i*[Li_reptacle RECORDING /iFNCE i*[Li_reptacle RECORDING /iFNCE are deptacts /]/// 481978.widgets_ i*ObjectName*i*(Li_reptacle RECORDING /iFNCE i*ObjectName*i*[Li_reptacle RECORDING /iFNCE i*ObjectName*i*[Li_reptacle RECORDING /iFNCE http://ifnce.</pre>



Date: 2021-04-06

Description/Documentation

The inspection panel includes a description section for each object. This makes any commenting visible for each object while traversing the application. This section also allows easy editing of this description to allow incremental documentation (in a future version it will be possible to generate documentation based on these fields).

Finding Applications

In order to take advantage of the various features that aid in analyzing WebReports, it is important to be able to find applications and their associated objects as easily as possible. To facilitate this, we have included a feature that allows the system to be browsed using various useful paradigms (aspects). These can be considered as different lists, reports, searches or browsing tools. The current aspects supported are:

- Searching currently two pre-defined searches are supported. The main search allows full text searching by key words as well as document type and application ownership.
- System browsing traditional container-based browsing through a tree or hierarchy to find applications or application objects that are stored in Content Server containers.
- Content Server Applications provides a list of all the logical CSApps, regardless of whether the components are stored in the same container or not. This feature also provides a useful inspection panel for CSApps that displays the various parts of these applications.
- Triggered WebReports shows all WebReports on a system that are being run from an object or user group trigger (with the triggering objects). This particular view is a very unique feature as there is no other simple way to see these WebReports.
- Scheduled WebReports this view provides information similar to the admin page for scheduled WebReports but provide a means to Inspect and analyze these WebReports. .
- Perspectives with WebReport Widgets returns all perspectives that use WebReports widgets along with all of these (WebReport) widgets for selection and inspection.
- ActiveView Overrides returns all ActiveViews that are actively used as overrides in classic Content Server, along with all corresponding overrides and related override objects.
- Favourites & Recent Items two different browse types that allow the user to create access to their most commonly accessed items.

This list of browse types will continue to expand, and it is possible to add on custom aspects simply based on Search Queries or LiveReports. Additionally, custom WebReports components can be created (with some services from Ravenblack).



Date: 2021-04-06

Content Server Application Details

From the CS Applications view, you will see a list of applications on the system. If you select one of these applications, you can see at a glance some of the key features of that application. You can "mount" the application as the root object for analysis by double clicking on the application, and from this view you could also select and mount the "launch component" for the application providing the software architecture at a glance using the vertical or hierarchical view.

Note the "Version Changes" section allows "diff" comparisons for any changed objects.

Application Datc			- Content Sei	avor Obioata	
Application Data					
me	RBAppAnalyzer		ActiveView		2
rsion	1.1.0.10		Document		2
scription	Ravenblack Application ar	nalyzer tool, Copyrig	ht Folder		11
	2021.		LiveReport		20
unch Component	RBAppAnalyzer Main WebR	•	Search Query		1
tialization Component	INIT_SetMaximumDataSet	☆ 12	WebReport		51
urce Validation	FALSE				
Version Changes	\$				
Version Changes	S		Current Version \$	App Version \$	Actions 🗢
			Current Version \$	App Version ≎ 2	Actions ≎ ≡
Name 🕈	RNode_JSON ☆ ♂			••	
Name \$ _getParametersForWf	RNode_JSON & 데 IDetails_JSON & 데	_	5	2	= =
Name _getParametersForWi _getWR_AVInspection	RNode_JSON か ご hDetails_JSON か ご Data_JSON か ご		5 48	2 32	= =
Name _getParametersForWi _getWR_AVInspection Get New Perspectives	RNode_JSON か ご hDetails_JSON か ご Data_JSON か ご		5 48 68	2 32 Compare original to current ve	
Name _getParametersForWi _getWR_AVInspection Get New Perspectives	RNode_JSON か ご hDetails_JSON か ご Data_JSON か ご		5 48 68	2 32 Compare original to current ve	
Name \$ _getParametersForWI _getWR_AVInspection Get New Perspectives GetInspectionDetails_	RNode_JSON ぷ ピ nDetails_JSON ぷ ピ Data_JSON ぷ ピ JSON ぷ ピ		5 48 68	2 32 Compare original to current ve	= = ersion
Name \$ _getParametersForWI _getWR_AVInspectior Get New Perspectives GetInspectionDetails_	RNode_JSON ぷ ピ nDetails_JSON ぷ ピ Data_JSON ぷ ピ JSON ぷ ピ	Installed \$	5 48 68	2 32 Compare original to current ve	E ersion E
Name \$getParametersForWIgetWR_AVInspection Get New Perspectives GetInspectionDetails_ Custom Sub-tag	RNode_JSON ぷ ご Details_JSON ぷ ご Data_JSON ぷ ご JSON ぷ ご IS With App \$ 20.4	Installed \$ 2.0.4	5 48 68 106	2 32 Compare original to current ve 86	
_getParametersForWi _getWR_AVInspection Get New Perspectives GetInspectionDetails_ Custom Sub-tag Name \$	RNode_JSON ぷ ご Details_JSON ぷ ご Data_JSON ぷ ご JSON ぷ ご IS With App \$		5 48 68 106 	2 32 Compare original to current ve 86 Override Rule \$	E ersion E Overwrite? \$



Date: 2021-04-06

Application Launch & Integration

This application comes with a selection of ActiveView overrides to allow easy (optional) integration of the tool into Content Server. This integration is normally conditionally controlled so that only sysadmin users will ever see the tool. With this integration enabled, the application can be initiated in a few different ways:

- From the Admin menu, selecting **Open Application Analyzer** opens the application with no objects in focus. The application/object finder could then be used to find an application or object to focus on.
- From the function menu of various objects in Content Server, you can select: **Open Application Analyzer** and the application opens with that object already mounted as a root object in the finder panel (in focus).
- From the Application container for **RB Application Analyzer**, you can select the main WebReport: **RBAppAnalyzer Main WR** and the application loads with no objects in focus.
- From anywhere in the system, the URL: **?func=csapps.launchapp&appname=RBAppAnalyzer** can be used to launch the application.

Miscellaneous

This application is run using a JavaScript framework loaded via a main WebReport, and multiple supporting data WebReports that return data to the application. It is installed as a Content Server Application and it can be run within the classic architecture with the top menu optionally visible. This application has a set of application specific sub-tags included but also uses several of the sub-tags that are included in the Ravenblack extended sub-tag suite (mentioned later in this document).



Date: 2021-04-06

Sub-tag Loader Tool

(No restart required)

This tool provides an enhanced version of the standard sub-tag builder screen.

With this screen you can initiate a build process that causes the tool to build any new (drop-in) sub-tags for each thread on the server without performing any restarts.

This tool can also be useful to test thread availability. If any threads are blocked or tied up, this situation would be visible via the thread population graphic (shown in this screen shot).

est build completed. All sub-tag	gs compiled successfully.	💥 WebReports S	ub-tag Builder (Extended)		
Test Build Build Help Guid	e Build All Threads	1 • 2 • 3 • 4 • 5 •	6∢ 7∢ 8∢		
Sub-tag		Building/compiling all new sub-	tags for all 8 threads.		
RB_ASSOC	no errors				
RB BREAK	no errors				
RB_BUILDSUBTAGS	no errors	Test Build Build Help Gui	de Build All Threads		\sim
RB_CALLSUBTAG	no errors				
RB CONCATIF	no errors	Sub-tag		Compile Errors	
RB_CONDROWINSERT	no errors	RB_ASSOC	no errors	Complie Errors	
RB_CSAPPINFO	no errors	RB BREAK	no errors		
RB CSAPPKINIREAD	no errors	RB BUILDSUBTAGS	no errors		
RB_CSAPPKINIWRITE	no errors	RB_CALLSUBTAG	no errors		
RB_DATASTATE	no errors	RB_CONCATIF	no errors		
RB DECODE	no errors	RB CONDROWINSERT	no errors		
RB DOCPROPERTY	no errors	RB_CSAPPINFO			
RB_FORCETYPE	no errors	RB CSAPPKINIREAD	no errors no errors		
RB_FORMDBREAD	no errors	RB_CSAPPKINIWRITE	no errors		
RB GOOGLEORGCHART	no errors	RB DATASTATE			
RB_INIPREFSREAD	no errors	RB DECODE	no errors		
RB_INIPREFSWRITE	no errors	RB_DECODE RB_DOCPROPERTY	 no errors no errors 		
RB_ISPERSPECTIVE	no errors	RB FORCETYPE			
RB JSONBUILD	no errors	RB FORMDBREAD	 no errors no errors 		
RB KINIREAD	no errors	RB GOOGLEORGCHART	no errors		
RB_KINIWRITE	no errors	RB_INIPREFSREAD			
RB LOG	no errors	-	no errors		
RB MAKETAGGUIDE	no errors	RB_INIPREFSWRITE RB_ISPERSPECTIVE	no errors		
RB_OVERRIDEINFO	no errors no errors		no errors		
RB_OVERRIDEINFO	no errors no errors	RB_JSONBUILD RB_KINIREAD	no errors		
RB RBPREFSREAD	no errors	RB KINIWRITE	no errors		
RB_RBPREFSWRITE	no errors	RB LOG	no errors		
RB_REGISTERWITHCSAPP			no errors		
RB_REGISTERWITHCSAPP	no errors	RB_MAKETAGGUIDE	no errors		
RB_RUNSCRIPT	no errors	RB_OVERRIDEINFO	no errors		
RB_SERVERNAME RB_STRFORMAT	no errors	RB_PERSPECTIVESINFO	no errors		
RB_SUBTAGVERSION	no errors	RB_RBPREFSREAD	no errors		
	no errors	RB_RBPREFSWRITE	no errors		
RB_SUBTYPECONVERT	no errors	RB_REGISTERWITHCSAPP	no errors		
RB_THREADDATA	no errors	RB_RUNSCRIPT	no errors		
RB_THREADVARREAD	no errors	RB_SERVERNAME	no errors		
RB_THREADVARWRITE	no errors	RB_STRFORMAT	no errors		
		RB_SUBTAGVERSION	no errors		
		RB_SUBTYPECONVERT	 no errors 		
		RB_THREADDATA	 no errors 		
		RB THREADVARREAD	 no errors 		



Date: 2021-04-06

Extended Sub-Tag Suite

The following table provides a list of all the sub-tags that are currently in the Ravenblack library. These sub-tags have been divided into 4 different categories as per the tables below.

Development, Support and Debugging Sub-tags

These sub-tags are predominantly useful to aid in debugging or maintenance activities.

Sub-tag Name	Description
RB_Break	Creates a breakpoint in the script that is running the current WebReport. This sub-tag is only useful when Eclipse or builder are available and connected. When the break occurs, this sub- tag has pre-setup two variables to make the current sub-tag data and variables easier to see.
RB_BuildSubtags	Builds the current set of sub-tag drop-ins. Allows the build to be conditional on having not been run since the last restart. Also allows all of the output from the build to be returned.
RB_RegisterWithCSApp	Used to mark any given WebReport as being owned by a particular Content Server Application (CSApp). Ownership is normally established during install but this sub-tag allows developers to create this ownership relationship during development.
RB_MakeTagGuide	Forces re-building of the tag guide. This is useful when a new sub-tag has been dropped in and the developer wants new help to be bound into the tag guide.
RB_ThreadData	Returns thread information such as the number of threads on a server and the current thread number.
RB_Timer	Creates a comprehensive timing framework by capturing the timestamps between multiple points of execution and output in the WebReport, thread log, or via the RB_logs mechanism.
RB_Trace	Generates a stack trace (trace log) from any point in a WebReport.



Date: 2021-04-06

General Application Development Sub-tags

These sub-tags are designed to provide useful functionality for developers.

Sub-tag Name	Description
RB_ConcatIf	Provides a variation on the DECODE or RB_Decode sub-tags. Rather than replacing the original value with a new value when a match is found, this sub-tag pre-pends or appends a new value to the original value. Supports all of the RB_Decode functions.
RB_CondRowInser t	Outputs data strings based on a few defined row conditions such as first row, not first row, last row, not last row. Useful for building lists in the row section where the syntax is sensitive to opening, closing and separating characters.
RB_ForceType	Forces Oscript types from string form, into their native types. This is useful in some scenarios where other sub-tags are not detecting types correctly. It can also be used to force a native type into a string.
RB_JSONBuild	Allows building of JSON structures with objects and arrays. Automatically adds new values to each structure, modifying the syntax as required.
RB_Log	Provides custom logging functionality. Log files can be created and written to from any point in any WebReport. Allows customized messages or status information to be written to the output, the thread log, or to a custom log file specified through the sub-tag. This can be used to aid in debugging or to enhance a developed application.
RB_ServerName	Returns the full host name of a server from the OpenText "System" package or the server name from the Opentext.ini file.
RB_StrFormat	Provides a string format function (equivalent to STR.Format in OScript or functions like printf etc. in other languages).
RB_SubtypeConve rt	Allows multiple useful pieces of sub-type information to be retrieved based on DataId, SubType Number or SubType Name as inputs. Possible outputs include: subtype name, sub-type number, icon path and properties such as "isContainer", "isVolume", etc.
RB_Decode	Provides an enhanced version of the DECODE sub-tag. Adds the capability to use comparison operators (e.g. <=,<,>,>=) as well as type testing such as "isNumber" and "IN" testing for lists and strings.
RB_ DocPropertiesRead	This sub-tag returns document properties for appropriate Content Server documents. (For example, Microsoft Office documents, PDF, etc.)



Date: 2021-04-06

Data Saving & Retrieval Sub-tags

This group of sub-tags provides the ability to read or write from all levels of the system: threads, servers, and the database.

Sub-tag Name	Description
RB_CSAppKiniRead	Allows KINI entries for a given Content Server Application (CSAapp) to be read.
RB_CSAppKiniWrite	Allows KINI entries for a given CSApp to be added, edited or deleted. Note, this (and the corresponding Read sub-tag) provide a relatively safe, contained way to utilize the KINI table for custom applications.
RB_FormDBRead	Allows values to be read from an OpenText Forms, SQL table. This is similar to some core sub-tags but with useful enhancements such as the ability to form more complex queries to return data.
RB_FormDBWrite	Allows values to be added to, edited, or deleted from an OpenText forms, SQL table. Similar to FormDBAction but it allows any column to be used to find a row and has the potential for multiple rows to be edited or deleted.
RB_INIPrefsRead	Allows any setting to be read from the Opentext.ini file. Note, any WebReport running this sub-tag must have a sysadmin privilege level.
RB_INIPrefsWrite	Allows any setting to be added to, edited or deleted from the Opentext.ini file. Note, any WebReport running this sub-tag must have a sysadmin privilege level.
RB_KiniRead	Allows any entry to be read from the Kini table. Note, any WebReport running this sub-tag must have a sysadmin privilege level.
RB_KiniWrite	Allows any entry to be to be added to, edited or deleted from the Kini table. Note, any WebReport running this sub-tag must have a sysadmin privilege level.
RB_RBPrefsRead	Allows entries to be read from the ravenblack.ini file.
RB_RBPrefsWrite	Allows entries to be written, modified, or deleted from the ravenblack.ini file. This sub-tag will create the Ravenblack.ini file if it doesn't already exist.



Date: 2021-04-06

RB_ThreadVarRead	Allows data to be read from a "Thread variable" (unique to a given thread).
RB_ThreadVarWrite	Allows data to be written to a "Thread Variable" (unique to a given thread).

Extensions to Existing Sub-tags

This section represents any sub-tags that are overrides of an existing sub-tag. Generally, we provide new "RB_" versions of our sub-tags to avoid any contention with future OpenText development; however, sometimes we provide sub-tags that replace the current OpenText version.

Sub-tag Name	Description
LLURL_ FUNCTIONMENU	Extends standard LLURL to add the ability to create a function menu for a specific version of an object (standard LLURL only works with current version).
RB_VERSIONACTION	Enhancement to allow MIMETYPE, FILETYPE, and FILENAME to be updated for any given version (standard version only supports description).



Date: 2021-04-06

About Ravenblack

Ravenblack Technical Services enables users of OpenText Content Intelligence (WebReports, ActiveView, etc.), Perspectives, and Smart View to get more out of their investments in OpenText Content Suite and Extended ECM (xECM) platforms. Owned by Greg Petti, one of the original founders of Resonate Knowledge Technologies (RKT), Ravenblack provides consulting, best practice advice, training, and development services to organizations around the world.